

MARINE WEEK 2013 Show Report

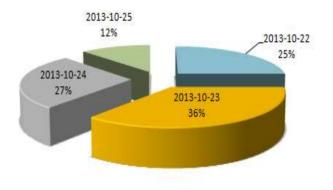


KYUNGYON KYUNGYON EXHIBITION CORPORATION

	Defence (and Defence Indu and Environmental	-	tion)
 Period a ▶ Period : O ▶ Venue : BE 	ctober 22(T	ue.)~25(Fr	ri.), 2013		
🗌 Organize	ed by				
▶ Republic of	Korea Nav	y, Busan I	Metropolitan City,	Korea International	Trade Associat
🗌 Manage	d bv				
Kyungyon E	-	Corporation	n, BEXCO		
Number	of Exhib	pitors			
☐ Number No. of Boc	-				
► No. of Boc	oth : 570 B	ooth	nies form 33 Count	tries (Domestic 239), Overseas 151
► No. of Boc	oth : 570 B	ooth 0 Compar			
 No. of Boc No. of Exh 	oth : 570 Bo ibitors : 39	ooth 0 Compar Nav	al & Defence	Sea-I	Port
 No. of Boc No. of Exh Domes 	oth : 570 Bo ibitors : 39	ooth 0 Compar Nav 10	v al & Defence 0 Companies	Sea-I 139 Con	Port npanies
 No. of Boc No. of Exh Domes Overse 	oth : 570 Be ibitors : 39 tic	ooth 0 Compar Nav 10 7(al & Defence	Sea-I	Port npanies Ipanies
 No. of Boc No. of Exh Domes 	oth : 570 Be ibitors : 39 tic	ooth 0 Compar Nav 10 70 17	val & Defence 0 Companies 0 Companies	Sea-I 139 Con 81 Com	Port npanies Ipanies npanies
 No. of Boc No. of Exh Domes Overse Total 	oth : 570 Bo ibitors : 39 atic eas	ooth 0 Compar 10 70 17 form	al & Defence 0 Companies 0 Companies 70 Companies n 17 Countries	Sea-1 139 Con 81 Com 220 Con	Port npanies Ipanies npanies
 No. of Boc No. of Exh Domes Overse Total 	oth : 570 Bo ibitors : 39 atic eas	ooth 0 Compar 10 70 17 form	val & Defence 10 Companies 10 Companies 10 Companies	Sea-1 139 Con 81 Com 220 Con	Port npanies Ipanies npanies
 No. of Boo No. of Exh Domes Overse Total 	oth : 570 Bo ibitors : 39 atic eas I of Visito	ooth 0 Compar 10 70 17 form	ral & Defence 0 Companies 0 Companies 70 Companies n 17 Countries 9,346 Visitors	Sea-1 139 Con 81 Com 220 Con from 16 C	Port npanies npanies Countries
 No. of Boc No. of Exh Domes Overse Total 	oth : 570 Be ibitors : 39 atic as of Visito Oct. :	ooth 0 Compar 10 70 17 form	al & Defence 0 Companies 0 Companies 70 Companies n 17 Countries	Sea-1 139 Con 81 Com 220 Con	Port npanies Ipanies npanies
 No. of Boo No. of Exh Domes Overse Total Number 합계 	oth : 570 Be ibitors : 39 atic as of Visito Oct. :	ooth 0 Compar 10 70 17 form 0rs - 7 22(Tue.)	val & Defence 0 Companies 0 Companies 0 Companies 17 Countries 9,346 Visitors Oct. 23(Wed.)	Sea-1 139 Con 81 Com 220 Con from 16 (Port npanies panies npanies Countries Oct. 25(Fri.)


\Box Visitors


Date	Attend	Ratio(%)
Oct. 22(Tue.)	19,602	25
Oct. 23(Wed.)	28,720	36
Oct. 24(Thu.)	21,429	27
Oct. 25(Fri.)	9,595	12
Total	79,346	100



\square Rate of Overseas Visitors

Country	Ratio(%)	-	
North America	6.8	North America	6.8%
Asia	61.0	Asia	61.0%
Africa	1.3	Africa	1.3%
Europe	28.0		
Middle East	0.8	Europe	28.0%
Others	2.1	Middle East	0.8%
Total	100	Others	2.1%





"Exhibiton Hall & Lobby"

$\hfill\square$ Visitors Interesting Field

Naval & Defence

No.	Туре	Ratio(%)
1	Naval shipyard	11.9
2	Maritime Defense Systems and	8.6
2	Equipment	0.0
3	Eletronic Warfare & Electrical Systems,	8.2
	Equipment and Parts Naval Weapons & Land Combat	
	Systems	6.2
5	Shipbuilding Equipment and Engine	9.2
6	Communication System and Equipment	5.7
7	GPS, GIS & IT Equipment	4.8
0	Navigation System and Satellite	4.0
8	Communication System	4.9
9	Security Systems & Equipment	3.4
10	Defense related products and	7.0
10	Technology	7.0
	Warship Equipment, Water exploration	4.3
	and Special Ships	
12	Combat System, Radar, Sonar System & Equipment	5.4
	Military Goods and Related Parts	4.1
14	Marine Rescue Equipment / Safety &	3.5
14	Firefighting Equipment	5.5
15	C4I, Training & Simulation System	3.0
16	Naval Aviation	1.7
17	Space Technology / Land Defence	1.8
18	Others	6.1
	Total	100






"Exhibition Hall"



"Seminar"

Sea−Port

No.	Туре	Ratio(%)
1	Port / Port Authorities	9.7
2	Port Automation Systems & Technologies	8.0
3	Ubiquitous Port Technologies & System	7.1
4	RFID Facilities & System	6.2
5	Fork Lift Truck & Reach Stakers	3.9
6	Cranes & Crane Component	6.2
7	Logistics System & Equipment	6.9
8	Container & Transportation System	5.1
9	Cables	6.3
10	Environmental Protection Technology	8.4
11	Port Construction Technology & Equipment	18.4
12	Others	13.7
	Total	100







"Performance of ROK Navy Band"



"Business Meeting with Overseas Navy Delegations"



"Performance of ROK Navy Guard of Honor"